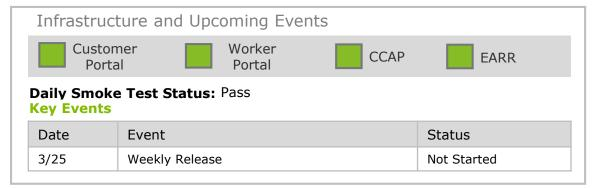
Production Daily Health Report Monday March 20th, 2017 (10:00 AM EDT)



Notices QC					
Notice	Status	Transferred	QC Passed	QC Pending	Held
DHS1605 -Benefit Decision Notice	Passed	Pending	0	264	0
DHS3503-Additional Documentation Required	Passed	Pending	0	85	0
Required	Passed	Pending	0	85	(

Executed	Failed	Passed	Held / Not Scheduled*	
80	0	80	239	
Batch Name	Status	Impact		
Benefit Issuance	N/A			
Mass Update	N/A			
Self Service Portal	Passed			
Reports	Passed			
Support Functions	Passed			
Notices	Passed			
EDM	Passed			

Critical Trading Partner	Transfer Status	QC Status	Impact
MMIS	Passed	Passed	
FIS (EBT)	N/A	N/A	
Child Support	N/A	N/A	
SSA	N/A	N/A	
Bank of America	N/A	N/A	
Santander	N/A	N/A	
Welligent	N/A	N/A	
Carriers & NFP	Passed	Passed	
DCYF	N/A	N/A	

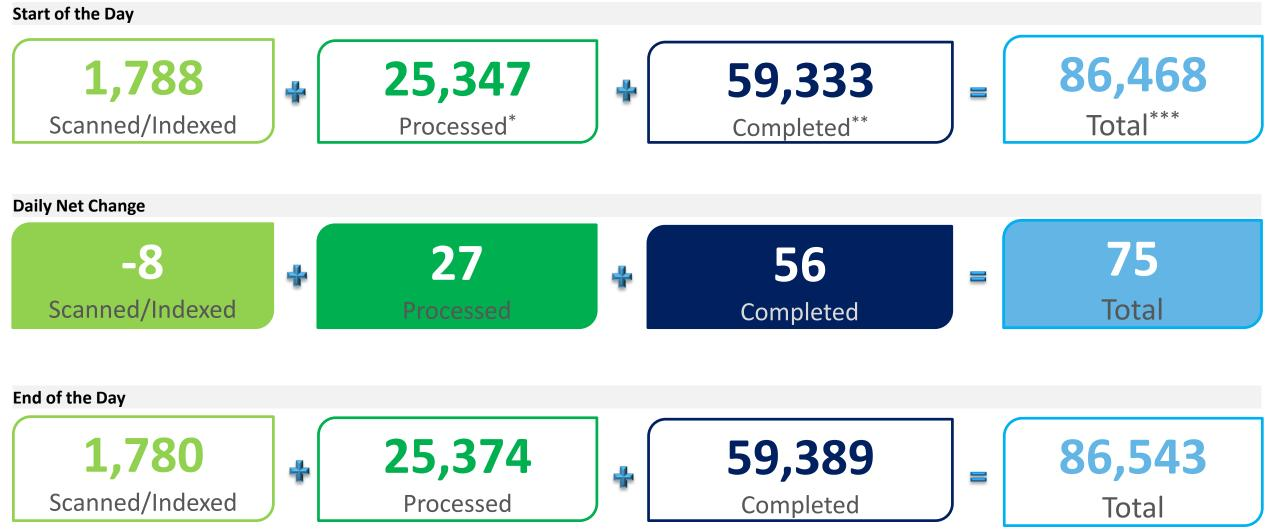
*This includes jobs that are monthly that have not hit their execution date as well as jobs that have known issues.

RIBridges Top Issues Impacting Cases Monday March 20th, 2017 (10:00 AM EDT)

	Current Week		Previous Week	
	0	P1 Incidents	0	
	0	P2 incidents	0	
	973	P3 incidents	1025	
P1 and P2 Issue Summary	44	P4 incidents	46	
# Priority	Issue		Root cause	Resolution

System Application Statistics

Below provides the applications that have been submitted into the system from September 12^{th} to March 19^{th}

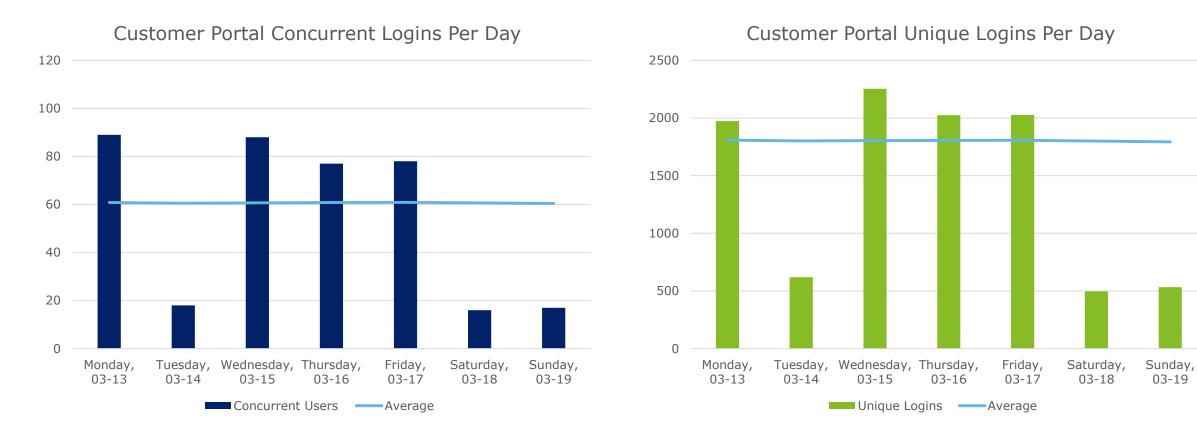


* Processed applications have gone through the application registration process, but eligibility has not been run.

** Completed applications have been processed and have had eligibility run.

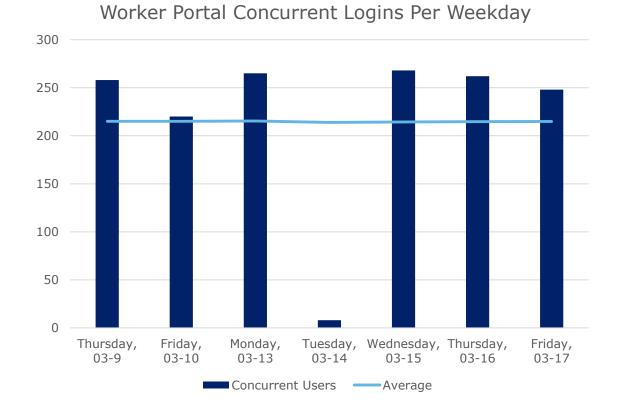
*** Total is the total number of applications present in the system

RIBridges Technical Metrics – Customer Portal Monday March 20th, 2017 (10:00 AM EDT)

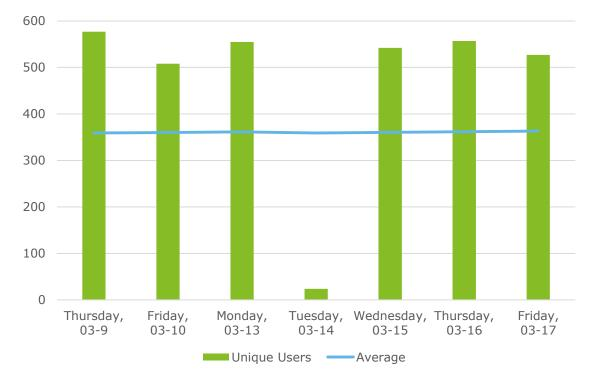


*Concurrent is over five minutes

RIBridges Technical Metrics – Worker Portal Monday March 20th, 2017 (10:00 AM EDT)



Worker Portal Unique Logins Per Weekday



* Concurrent is over five minutes

** Exact number of concurrent logins with no exclusions

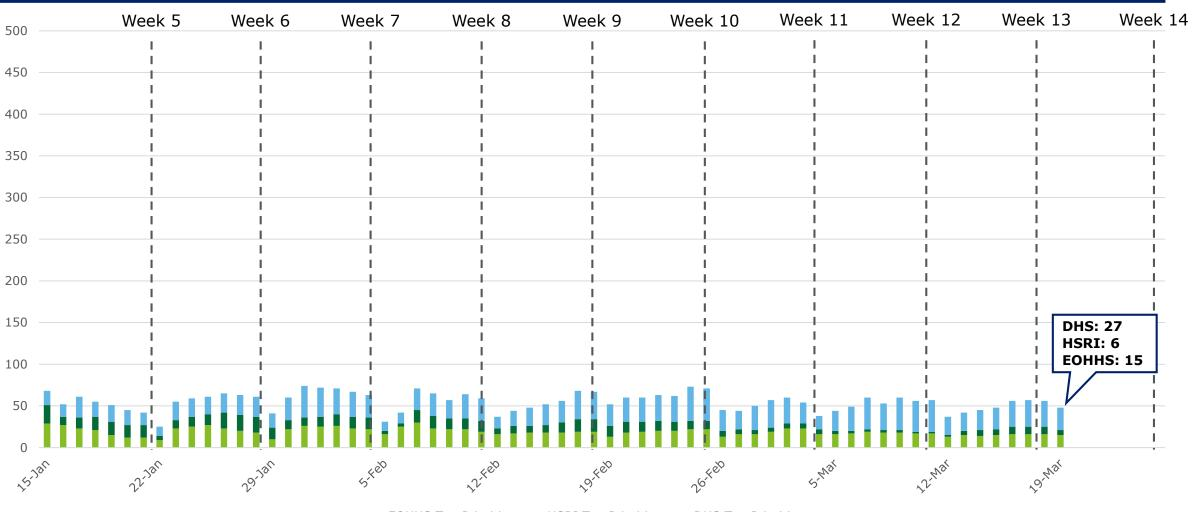
* Excludes Deloitte and contractor logins prior to 11/30. ** Deloitte and contractor logins included 11/30 and on

RIBridges Technical Metrics – P2 Incident Report Monday March 20th, 2017 (10:00 AM EDT)

P2 Cumulative Incidents Open by Day 5 4.5 4 3.5 3 3 3 2.5 2 1.5 1 1 1 1 0.5 0 0 0 0 0 0 0 0 0 0 0 0 0 n 0 0 25-Feb-17 27-Feb-17 1-Mar-17 3-Mar-17 5-Mar-17 7-Mar-17 9-Mar-17 11-Mar-17 13-Mar-17 15-Mar-17 17-Mar-17 19-Mar-17 -P2s Open

RIBridges Technical Metrics – Agency Priority 3 Incidents (P3 Blockers) Monday March 20th, 2017 (10:00 AM EDT)

Total Priority 3 Blocker Incidents Open by Day



■ EOHHS Top Priorities ■ HSRI Top Priorities ■ DHS Top Priorities